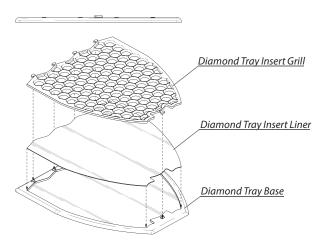


Day Urinal Mats User Manual

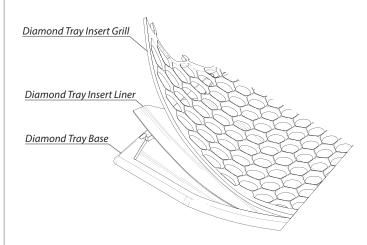


STEP 1



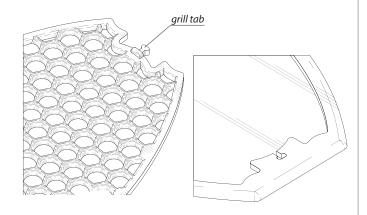
Remove Diamond Tray Insert Grill from Diamond Tray Base.

STEP 2



Insert Diamond Tray Insert Liner mesh side up.
Plastic surface of Diamond Tray Insert Liner must be touching base of tray.

STEP 3



Reconnect Diamond Tray Insert Grill to Diamond Tray Base with grill tab face up. Close tray.

HOW TO CLEAN

- 1. Discard soiled Diamond Tray Insert Liner.
- 2. Reconnect Diamond Tray Insert Grill to Diamond Tray Base.
- 3. Mix warm water with disinfectant.
- 4. Mop the Diamond Tray Base and Diamond Tray Insert Grill thoroughly in sections.
- 5. Rinse and ring out mop.
- 6. Dry Diamond Tray Base and Diamond Tray Insert Grill by mopping using a dry mop.
- 7. Let Diamond Tray Base and Diamond Tray Insert Grill air dry on both sides for 5–10 minutes.
- 8. Make sure the bottom base of tray and floor are completely dry.
- 9. Insert new replacement Diamond Tray Insert Liner.
- 10. Repeat steps daily or as needed.





